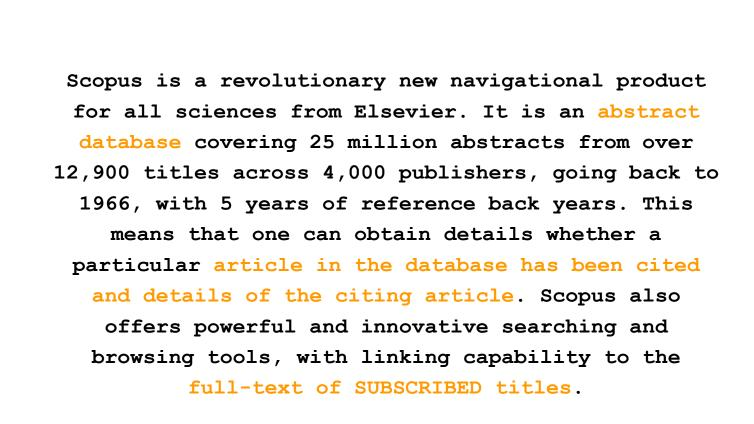



WHAT IS SCOPUS?

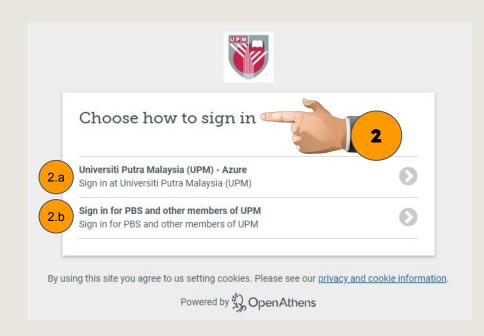






HOW TO ACCESS?



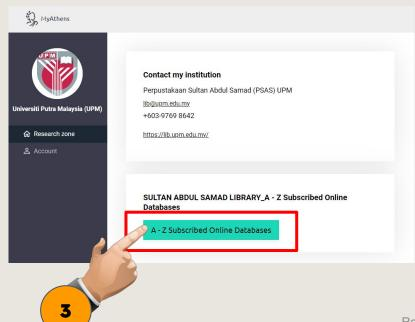


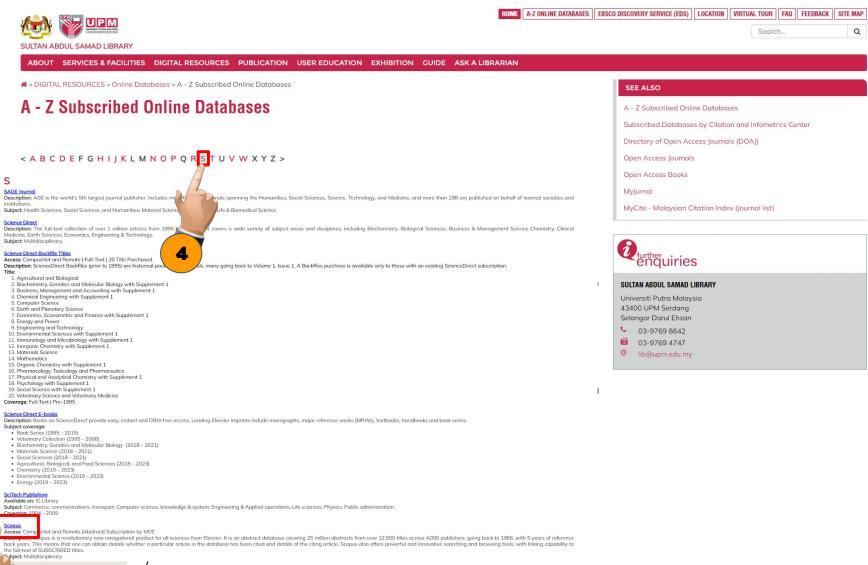
- 1. Access through <u>Library Website</u> (scroll down to the bottom right side). Click OpenAthens icon.
- Choose how to sign in:
 a. for UPM's student & staffs. Sign in using your UPM email and UPM ID password
 - **b.** for students of Putra Business School (PBS).




2.a for UPM's student & staffs. Sign in using your **UPM email** and **UPM ID** password

3. Click on **A-Z Subscribed Online Database** menu to get the list of all subscribed journals and databases.





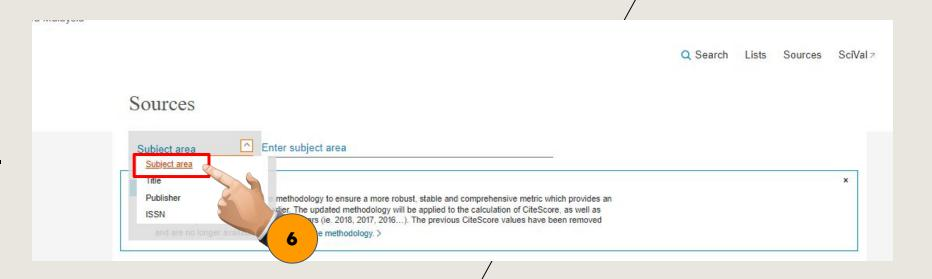
4. Click the letter 'S' or you can scroll down to search SCOPUS and click Scopus.



HOW TO SEARCH JOURNAL BY SUBJECT AREA



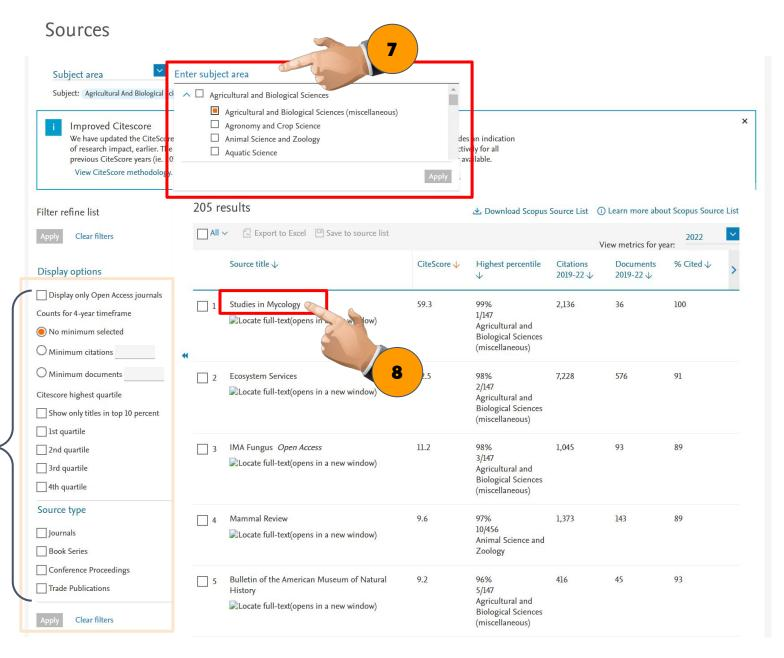
- 5. Click **Sources** to search Subject Area.
- 6. Click Subject Area.



7. Choose your subject area.

8. Click on the **journal title** that you want, to see the source details.

Note: You can apply filter according to your needs.

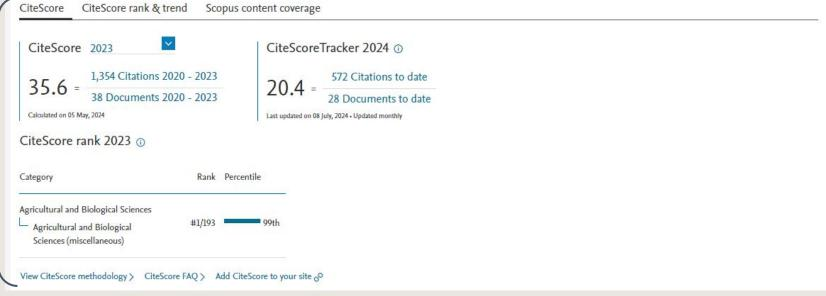


9. Check the Scopus coverage years.

From the example: years 1997, 2001 and 2022 considered as not indexed in Scopus.

You can also explore more information in this section.





10. Check for discontinued coverage before you publish.

From the example: the journal coverage was discontinued starting in the year of 2008 and thus, considered as not indexed in Scopus.

10





THANK YOU

Research and Information Services Division

Sultan Abdul Samad Library

University Putra Malaysia

03 9769 4759

psas_sp@upm.edu.my